Video conference access – PRE-REGISTER

- Please see Zoom registration confirmation email
- All participants must register to join this meeting on the computer (please share!):
 - Registration link (also available in the Outlook invite):
 https://bostonu.zoom.us/meeting/register/0a9b89016a2f1657cde7dc3c 8da9331e
- Call-in info:
 - US: +1 646 876 9923 or +1 669 900 6833
 - Meeting ID: 439 613 208

If possible, please mute your computer speakers to minimize echo and use your phone for audio – thanks!





Webinar: Finalizing the Who, What, When & How of Data Collection for Your Team

December 20, 2018

2:00-3:00 pm EST

This project is supported by the Health Resources and Services Administration (HRSA) of the U.S. Department of Health and Human Services (HHS) under grant number #UJ6MC31113: Health Care Delivery System Innovations for Children with Medical Complexity (\$2,700,000 annually). This information or content and conclusions are those of the authors and should not be construed as the official position or policy of, nor should any endorsement be inferred, by HRSA, HHS or the U.S. government. Anna Maria Padlan, HRSA/MCHB Project Officer

Boston University School of Social Work Center for Innovation in Social Work & Health



Welcome & Orientation

Housekeeping & Hellos

- This call is being recorded
- Make sure to mute your phone or computer when you are not speaking
- Please do not put us on hold
- Please do not use speaker phone if at all possible
- Participation is essential
- Chat box
- If using phone audio, please take a minute now to link your phone with your computer



Welcome & Orientation

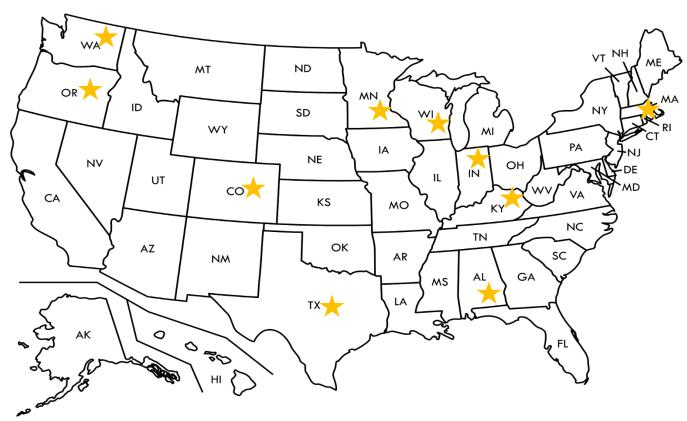
Agenda

Time	Time Session		
2:00 – 2:05	Welcome and Housekeeping	Bethlyn	
2:05 – 2:10	Where We've Been • Tying It All Together	Greg	
2:10 – 2:15	Where We're Headed • Data Collection Timeline	Meg	
2:15 – 2:30	Process to adapt questions/responses to the required QI Measures Survey Who's the Who? – QIDA Data Entry and Management	Greg	
2:30 – 2:55	Data Collection Strategies	Kerri Mary	
2:55 - 3:00	Wrap-Up, & Next Steps IRB Updates Preview of 2019 Calendar (webinars, on-sites, etc.) Summarize next steps	Meg Bethlyn	

Welcome & Introductions

State Teams

- 1. Alabama
- 2. Colorado
- 3. Indiana
- 4. Kentucky
- 5. Massachusetts
- 6. Minnesota
- 7. Oregon
- 8. Texas
- 9. Washington
- 10.Wisconsin





Where We've Been



Where We've Been

CMC CollN

Measures

Updated 12.18.2018

01 02

May

Collaborative Partners:

- Explored QIDA capabilities
- Establish CMC Measurement WG representing all CollN stakeholders

Jun - Aug

<u>Measurement WG and Collaborative Partners</u>: Identified all potential measures

<u>Measurement WG</u>: Selected modalities (family and staff surveys)

03

Sep

<u>Measurement WG</u>: Selected final measures

Sep - Oct

Evaluation WG: Reviewed and agreed on final

measures

HRSA: Approved final measures



States: Began operationalizing data collection plans at onsite

Nov - Dec

<u>Collaborative Partners</u>: Submitted QIDA application to build CMC CollN site



Where We're Headed



Where We're Headed

CMC CollN

Feb 2019 QIDA Launch

Updated 12.13.2018



<u>Collaborative Partners</u>: Build QIDA Website

Teams:

 Identify Team's Group Administrator for Data Entry and Oversight

 Register QIDA Users at AAP To Obtain User IDs & Passwords

Jan 15 - Feb 1

<u>Collaborative Partners</u>: Add Team-Specific Measures To OIDA Website

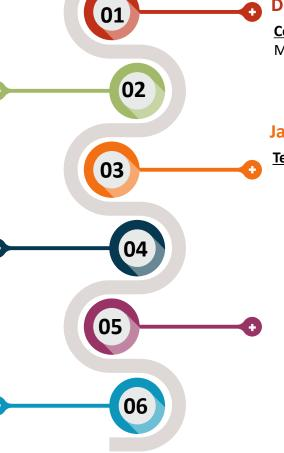
Teams:

- Begin and Complete QIDA Testing (Wait For Coach Notification; All Teams May Not Be Able/Needed To Participate In Testing)
- Complete QIDA Training (Training Dates/Methods To Be Determined)

Apr 1 - Apr 15

Collaborative Partners and Teams:

Debrief and Adjust QIDA Process If Needed



Dec 3 - Dec 7

<u>Collaborative Partners</u>: Submit Common Measures to AAP to Build Website

Jan 1 - Jan 15

<u>Teams</u>:

- Determine and Submit Team-Specific
 Measures (Based on Focus Area) to Coach
- Complete and Submit Measurement Plan to Coach
- Make Tweaks to Generic Survey and Submit to Coach

Feb 1 – Apr 1

Teams: Enter First Cycle of Data Into QIDA

Your Role



Your Role

Make any adaptations to your surveys by Jan 15

- 1. Using Step-by-Step Guide, make any adaptations to family or staff surveys using "Track Changes" in Word
 - Provide rationale for changes in comment boxes
- 2. Upload adapted versions to Box and email your coach cc'ing Greg to let them know you've submitted
 - Approval or follow-up questions will be within 4 business days



Your Role

Make any adaptations to your surveys by Jan 15

3. Translations

- BU will provide a single electronic version of the required QI measures surveys in both English and Spanish
- States will be responsible for updating both versions with both adaptations and supplemental questions

Acceptable Adaptations that will speed up approval process

- Minor rewording the opening and question set preambles.
- Addition to, or minor rewording of, response options.
- Minor rewording of questions that don't change their intent/meaning.



Poll



Boston University School of Social Work Center for Innovation in Social Work & Health

Your Role

Who's the Who?

Preparing Your Team for Data Collection & QIDA

- Determine who will be your:
 - Data Collection Manager to oversee entire data collection and entry process from beginning to end
 - Group Administrator/Data Entry Staff to enter data, and access and pull reports in QIDA (usually 1-2 people)
 - Participants to access and pull a <u>limited</u> number of reports in QIDA
- Register with AAP to receive an AAP number
 - Give all names, email addresses, AAP numbers, and roles to coaches by Jan 2

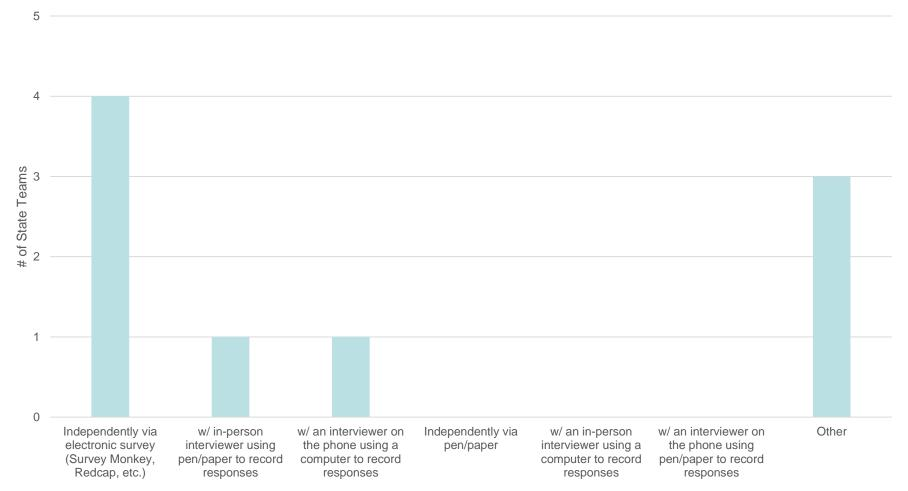


Data Collection Strategies



Data Collection Strategies: Survey Says...

Planned Modality for Family Survey



Other responses were:

- Unsure at this time
- Mixed modality

Poll



Boston University School of Social Work Center for Innovation in Social Work & Health

Data Collection Strategies

Data Collection Pearls

- Each State add to the Chat Box
 - One thing you have learned from PAST data collection strategies that may benefit other teams today



This Photo by Unknown Author is licensed under <u>CC</u> BY-NC-ND

- Data Management Plans
 - o Why use them?
 - O What do you do with them?



Data Collection Strategies

Measurement Table or Plan

CMC COIIN SUMMARY MEASURES TABLE — QIDA QI MEASURES

Measure	Measure Type	How will it be collected? (Process)	When will it be collected? (Time period)	Frequency	Respondent	Notes/Special Considerations
Medical Home (A single "all or nothing" measure based on 7 elements of MH)	Process			Q6Month	Families (random sample or consecutive of 40 parents)	
Shared Plan of Care (A single "all or nothing" measure based on elements of SPC)	Process			Q6Month	Families (random sample or consecutive of 40 parents)	
Unmet Need for Child Healthcare Services	Outcome			Q6Month	Families (random sample or consecutive of 40 parents)	
Child Quality of Life (Management of Symptoms)	Outcome			Q6Month	Families (random sample or consecutive of 40 parents)	
Child Quality of Life (Relationship with Care Team)	Outcome			Annually	Families (random sample or consecutive of 40 parents)	
Family Well-Being (Time Providing Care)	Outcome			Q6Month	Families (random sample or consecutive of 40 parents)	

Data Collection Strategies

Why Bother?

- Best practice for getting teams to think through the details
- Validity and addressing questions re: data
- Multiple data collectors? You want each to gather the same way
- Sustainability- handoffs





Wrap-Up & Next Steps



Wrap-Up & Next Steps

Wrap-Up & Next Steps

- TO your coach:
 - QIDA roles & AAP numbers by Jan 2
 - Your team's measurement plan by Jan 15
 - Your team's state specific measures by Jan 15
 - Any proposed adaptations to your surveys by Jan 15



Wrap-Up & Next Steps

Wrap-Up & Next Steps

- Next webinar: January 22d from 2-4 PM
- Evaluations
 - https://www.surveymonkey.com/r/JQ8VK23



Wrap-Up & Next Steps

This is my thank you dance!

